



Template for Evidence(s) UI GreenMetric Questionnaire

University : Alexandria.University..

Country : Egypt...

Web Address : https://alexu.edu.eg/

[1] Setting and Infrastructure (SI)

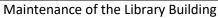
[1.19] Percentage of operation and maintenance activities of building in one year period





Construction of New Buildings in Abbes Campus (Alexandria University, Egypt)









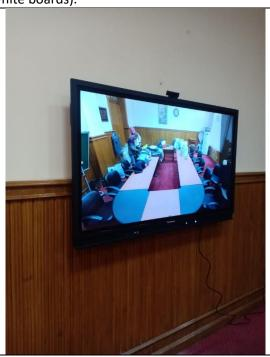
Maintenance of the Central Lab Building

Faculty of Science in Moharram Bek (Alexandria University, Egypt)



Several teaching rooms were renovated. Each room contains well equipped technological facilities (screens, data shows and white boards).





Several teaching rooms were renovated. Each room contains well equipped technological facilities (smart screens).

Description: Percentage of operation and maintenance activities of building in year 2022

Total campus buildings area	6,795,394.87 m ²
Total operated building	2,532,225.5 m ²
Percentage building that operated and maintained	37.26 %
The University total budget 2022	\$ 337,492,433.22
The University total sustainability budget 2022	\$ 44,376,076.3
The University budget for Maintenance 2022	\$ 28,723,371.8
The percentage of budget for Maintenance	8.51%

Additional evidence link: Maintenance Unit for lab apparatus and electronics: https://alexu.edu.eg/index.php/?option=com_content&view=article&id=5912&catid=21&lang=ar-AA



VICE PRESIDENT

Community Service & Environment Development

Alexandria University budget for sustainability effort (in US Dollars)

	2020	2021	2022	Average
Budget Total	\$ 187,207,054	\$ 193,728,698	\$ 337,492,433.22	\$ 239,476,062
Sustainability Budget	\$ 58,251,507	\$ 36,209,262	\$ 44,376,076.3	\$ 46,278,948.4
		Percentage		19.3 %

Alexandria University budget for sustainability effort:

The average percentage of Alexandria University budget for sustainability effort is 19.3%.

Percentage of operation and maintenance activities of building in year 2022

Total campus buildings area	6,795,394.87 m ²
Total operated building	2,532,225.5 m ²
Percentage building that operated and maintained	37.26 %
The University total budget 2022	\$ 337,492,433.22
The University total sustainability budget 2022	\$ 44,376,076.3
The University budget for Maintenance 2022	\$ 28,723,371.8
The percentage of budget for Maintenance	8.51%

Sincerely,

Prof.

Community Service & Environment Development

Alexandria University





Building maintenance – Alexandria University 2023

No	Faculty / Institute	Number of Buildings
1	Faculty of Medicine	8
2	Faculty of Science	3
3	Faculty of Early Childhood	1
4	Faculty of Commerce	5
5	Faculty of Agriculture – Shatby	1
6	Faculty of Agriculture – Saba Pasha	3
7	Medical Research Institute	
8	Faculty of Physical Education for Girls	2
9	Faculty of Physical Education for Boys	1
10	Faculty of Engineering	2
11	faculty of Pharmacy	3
	Total	30

^{*}This statement is in accordance with what was received till 12-10-2023

General Director

Information, Documentation & Decision Support Center

Dr. / Nadira Sobhy Mohamed